

## Super "S" 200G Washer W5180S – 45 lb

## **Features and benefits**

- Compass Pro® microprocessor offers:
  - Large display and one control knob for easy program selection
  - Language selection
  - Real time clock for time of day pricing
  - Quick selection and option buttons for the most frequently used wash programs and options

## • AWS - Automatic Water Savings:

- Save up to 30% on water with AWS automatically. With every wash cycle, AWS determines the actual weight of the load and adds precisely the right amount of water, significantly reducing water consumption and energy costs
- Extremely low water and energy consumption
- Four compartment detergent box for manual dosing of powder or liquid detergent
- · High extraction force for efficient de-watering
- Door with gasket and strong hinges built for heavy duty operation
- Stainless and galvanized steel in all vital parts for high degree of rust protection
- SuperBalance guarantees the correct extraction force
- Sanitizing Rinse for greater customer satisfaction
- Single phase electrical for easy installation & lower costs

## **Main options**

- Automatic liquid detergent supply (optional I/O board)
- · Stainless steel front panel
- Unique text messaging option
- Voice guidance option



Coin, card ready, & OPL models available.

Images shown are a representation of the product only and variations may occur.

Main specifications				W5180S				
Max. capacity	filling factor 1:9		kg/lb	20/45				
Drum,	volume		litre/ft <sup>3</sup>	180/6.4				
	diameter		ø mm/inch	650 / 25 9/16				
Extraction	rpm			742				
G-factor					20	00		
Standard heating alternatives electricity			kW	<del>-</del>				
		steam			>	<		
		non-heate	ed		>	<		
Modified energy factor****			2.03					
Water factor****			6.1					
Consumption data 6S03/6L33			E	≣I	Steam***			
"Warm" *				Full load, 20 kg / 45 lb	Half load**, 10 kg / 22.5 lb	Full load, 20 kg / 45 lb	Half load**, 10 kg / 22.5 lb	
Total time			min	29	27	29	27	
Water consumption (cold+hot) litre/ga			litre/gallon	153/40 + 13/3	83/22 + 8/2	153/40 + 13/3	83/22 + 8/2	
Energy consumption (motor/heating/hot water) kWh			0.20/1.35/0.9	0.15/0.7/0.5	0.20/-	0.15/-		
Steam consumption kg/lk			kg/lbs	-	-	3.4/7.5	1.8/4.0	
			%	61	68	61	68	
<ul> <li>* Water temperature 59</li> <li>** Programs with AWS.</li> </ul>	°F cold water and 149°F hot water.							
*** Depending on steam	pressure. on theoretical calculations and not la							

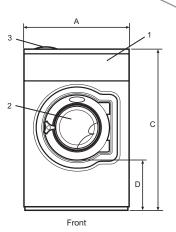
Certified in accordance with ISO 9001 and ISO 14001 and approved IP 24D. Certified in accordance with UL/ETL standards.

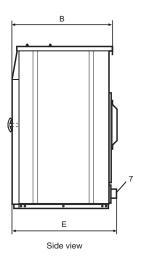


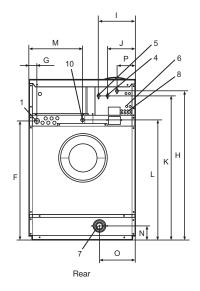
Electrical connections*							
Heating alternative	Main voltage	Hz	Heating power kW	Total power kW	Recommended ITCB A		
Electric heated	208-240V 1 ~ 208-240V 3 ~ 440/480V 3 ~	60 60 60	13.0 13.0 13.0	13.5 13.3 13.3	80 50 25		
Steam or Non heated	120-480V 1/3 ~	60	-	1.0	15		

Water and steam connection	W5180S			
Water valves Water pressure Capacity at 300 kPa Drain valve Draining capacity Steam valve Steam pressure Liquid detergent supplies		DN/inch psi Vmin ø mm/inch Vmin DN/inch psi	20 / 3/4 30-90 30 75 / 3 170 15 / 1/2 40-90 5	
Floor requirements				
Frequency of the dynamic force H Floor load at max extraction kt			12.4 3.0 ± 4.8	
Sound levels				
Sound power level (IEC 60704-2-4) wash extraction		dB(A) dB(A)	70 74	
Heat emission				
% of installed power, max	5			
Shipping data				
Weight Shipping volume		net, kg/lbs crated, kg/lbs m³/ft³	228 / 502.7 240 / 529.1 1.18 / 41.7	
Accessories				
Steel base Hose kits for water or steam Fluff collector	x x x			
Dimensions in mm/inch				
A Width B Depth C Height D E F G H I J K L M N O P			750 / 29 1/2 880 / 34 5/8 1333 / 52 1/2 435 / 17 1/8 915 / 36 1035 / 40 3/4 45 / 1 3/4 1245 / 49 295 / 11 5/8 210 / 8 1/4 1225 / 48 1/4 1040 / 40 15/16 325 / 12 13/16 100 / 3 15/16 225 / 8 7/8 130 / 5 1/8	
1 Operating panel 2 Door opening ø 395 mm / 15 9/16 inch 3 Detergent box 4 Cold water 5 Hot water	7 8 9			

Front and side panels in light grey and blue  $\,$  (RAL 260 70 05, 250 60 30)







Art. No. 438919505US/2013.05.03 We reserve the right to alter specifications without notice.

For Electrolux Professional Laundry Solutions in North America, please contact:

Laundrylux 461 Doughty Boulevard • Inwood, NY 11097-1384 (800) 381-7222 • info@laundrylux.com www.laundrylux.com

 $<sup>^{\</sup>star}$  Other voltages available, see installation manual